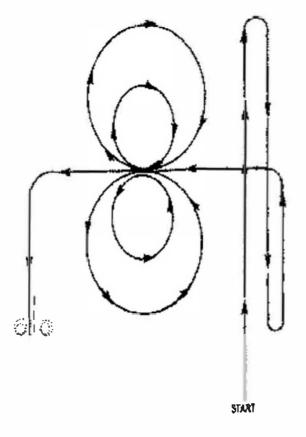


### WORKING RANCH HORSE/RANCH BOXING - PATTERN 1

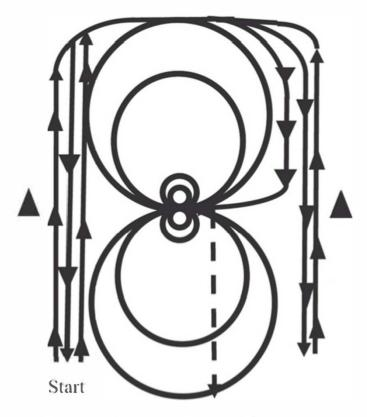
## MANDATORY MARKERS ALONG FENCE OR WALL RIDE PATTERN AS FOLLOWS:

- 1. Start on right side of arena and lope to far end of arena.
- 2. Stop and rollback to the right. Continue to other end of arena.
- 3. Stop and rollback to the left. Continue to center of arena.
- 4. Lope small, slow circle to left.
- 5. Lope large circle to left with medium speed. Change leads.
- 6. Lope small slow circle to right.
- 7. Lope large circle to right with medium speed. Change leads.
- 8. Continue down arena.
- 9. Stop and back 10 to 15 feet.
- 10.Do 360 degree spin right
- 11. Do 360 degree spin Left
- 12. Hesitate to show completion of pattern.









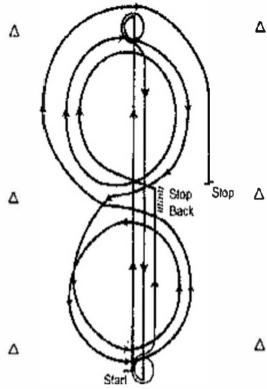
# Green/Youth RANCH REINING – PATTERN 5

- 1. Start on left side of arena, Lope on your right lead around end and run past center marker, Stop, Roll back left.
- 2. Run past center marker, Stop, Rollback right.
- 3. Lope back around end at center marker close into right circle. Complete 2 circles on the right lead the first one a small slow, second a large fast, Stop in center.
- 4. 2 Spins Right.
- 5. On the left lead complete two circles the first large and fast, second small slow, Stop at center.
- 6. 2 Spins Left, hesitate;
- 7. Back 8 –10 feet; exit arena at trot.



### Ohio Foundation Quarter Horse Association – 2024 Pattern Book

#### **RANCH REINING - PATTERN 9**



BEGIN AT END OF THE ARENA

- 1. Run to far end of arena past the end marker and stop.
- 2. Execute 1 1/2 (one and one-half) spins to the
- 3. Run to other end of arena past the end marker and stop.
- 4. Execute 1 1/2 (one and one-half) spins to the right.
- 5. Run past the center marker and stop.
- 6. Back 10 to 15 feet in a straight line.
- 7. Complete 1/4 (one-quarter) of a turn to the left, hesitate. On right lead complete one small, slow circle and one large, fast circle. Change leads to left.
- 8. Complete one small, slow circle and one large, fast circle. Change leads to the right.
- 9. Run around the end of arena to the other side, past center marker, at least 20 feet from the fence and stop, hesitate to complete pattern.
- 10. Approach judge for inspection and dismissal.

Rider may drop bridle to the designated judge.